


Your partner for your endourology needs

- Enables the fulfillment of requirements in different phases of the application
- Stability during the positioning –
   softness during the indwelling time
- ✓ Up to 50% softer after 60 minutes at body temperature¹

## **Ureteral Stents and their Impact on Quality of Life**



Since many years **ureteral stents have become an integral tool** in treating or preventing ureteral obstructions from calculi and other causes.

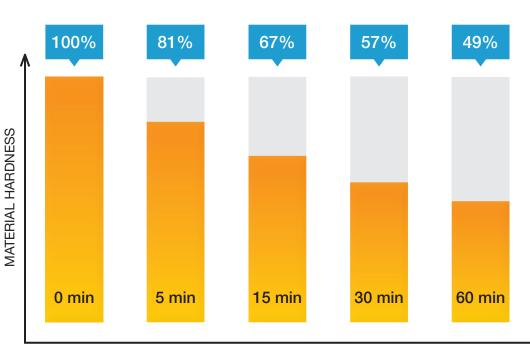
Despite the many benefits offered by ureteral stents in this regard, they are often associated with irritating lower urinary tract symptoms, bladder, and flank or abdominal pain, which might have a negative effect on patients' quality of life<sup>2</sup>.

Ureteral stent discomfort can vary from one patient to another in an idiosyncratic manner, but is believed to affect over **80% of patients**<sup>3,4</sup>

Since our greatest goal is to provide the user and also the patient with the best possible experience with our products, UROTECH's ureteral stents are manufactured with high-quality materials that offer the so-called **HybridPRO® Technology**.

## **OUR MISSION: Reduce stent-related symptoms simply by design**

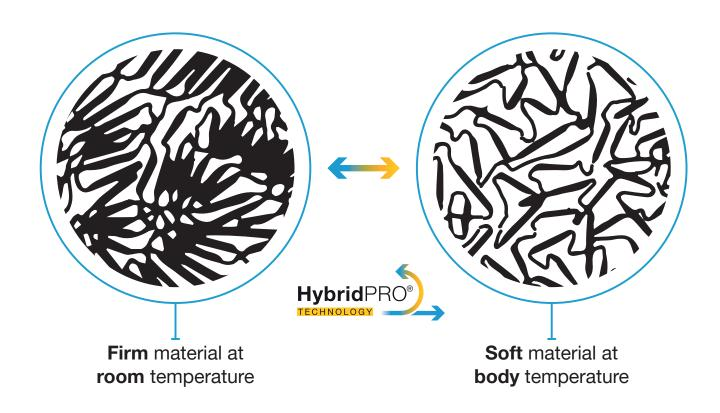
- UROTECH ureteral stents with HybridPRO® Technology
- Stability during the positioning softness during the indwelling time
- Up to **50% softer** after 60 minutes at body temperature<sup>1</sup>





## The HybridPRO® Technology







## UROTECH GmbH

Medi-Globe-Str. 1-5 D-83101 Rohrdorf OT Achenmühle

Telefon: +49 (0) 8032 - 973-210
Fax: +49 (0) 8032 - 973-211
E-Mail: info@urotech.com
www.urovision-urotech.de

- 1. Test report (7 FR White-Star). Medi-Globe Technologies GmbH. 2022. Data on file (PRB-1736)
- 2. Niu JR, Ji ZG, Rong S, Mao QZ, Fan H, He X. Ureteral Stent Fragmentation: a Case Report and Review of Literature. Chin Med Sci J. 2013 Jun;28(2):124-6. doi: 10.1016/S1001-9294(13)60035-8
- Joshi HB, Okeke A, Newns N, Keeley FX Jr, Timoney AG. Characterization of urinary symptoms in patients with ureteral stents. Urology. 2002 Apr;59(4):511-6. doi: 10.1016/s0090-4295(01)01644-2. PMID: 11927301.
- Byrne RR, Auge BK, Kourambas J, Munver R, Delvecchio F, Preminger GM. Routine ureteral stenting is not necessary after ureteroscopy and ureteropyeloscopy: a randomized trial. J Endourol. 2002 Feb;16(1):9-13. doi: 10.1089/089277902753483646. PMID: 11890453.

UROTECH GmbH is a company of the Medi-Globe-Group. For indications, contraindications, warnings and precautions, please refer to the product instructions for use. ©2023 UROTech. FL-0000.EN.v2-0323